Havelock Drinking Water System Annual Water Report

Reporting period of January 1, 2015 – December 31, 2015

Prepared For: Prepared By: The Township of Havelock-Belmont-Methuen

Ву:

Ontario Clean Water Agency Agence Ontarienne Des Eaux

This report has been prepared to satisfy the annual reporting requirements of the Provincial Regulations and Guidelines established by the Ministry of the Environment in the Province of Ontario including the section 11 and Schedule 22 reports identified in O.Reg 170/03, Drinking Water Systems Regulation and the Permit to Take Water Reports identified in O.Reg 387/04, Water Taking and Transfer Regulation.

Table of Contents

Report Availability 2 -
Compliance Report Card 2 -
Quality Control Measures 3 -
System Process Description 3 -
Raw Source 3 -
Treatment 3 -
Treatment Chemicals used during the reporting year:
Summary of Non-Compliance 4 -
Adverse Water Quality Incidents 4 -
Non-Compliance 4 -
Non-Compliance Identified in a Ministry Inspection: 4 -
Raw Water Flows 5 -
Raw Water Volume Taken- Raw Well 1: 5 -
Raw Water Daily Rate of Taking Raw Well 3: 5 -
Raw Water Daily Rate of Taking Raw Well 4:6 -
Treated Water Flows 6 -
Treated Water Well 1 & 4: 6 -
Treated Water Well 3: 7 -
Regulatory Sample Results Summary7 -
Microbiological Testing7 -
Operational Testing 8 -
Inorganic Parameters9 -
Organic Parameters 10 -
Lead Sampling 13 -
Maintenance Summary 13 -
QEMS 13 -
Maintenance Highlights: major expenses incurred to install, repair or replace required
equipment 14 -
Water Taking and Transfer Data 14 -

Report Availability

Population Served:	< 10,000
Website where the annual report can be viewed by the public:	www.hbmtwp.ca
Alternate location were annual report will be available for inspection and is free of charge:	Municipal Office
How are system users notified that the annual report is available and is free of charge?	Public access/notice via Township Website and Utility Bill
Number of Designated Facilities served:	None
Has a copy of this report been provided to all Designated Facilities?	N/A
Number of Interested Parties reported to:	N/A
Has a copy of this report been provided to all Interested Parties?	N/A
The following Drinking-Water Systems receive drinking water from this system:	N/A
Has a copy of this report been provided to connected owners?	N/A

Compliance Report Card

Drinking Water System Number:	210000595
System Owner:	The Corporation of the Township of Havelock-Belmont-
	Methuen
Operating Authority:	Ontario Clean Water Agency
Drinking Water System Category:	Large Municipal Residential
Reporting Period:	January 1, 2015 – December 31, 2015

Event Summary	# of Events	Date	Details
Ministry of Environment Inspections	1	Aug. 19, 2015	Announced Focused Inspection Rating of 100%
Ministry of Labour Inspections	0		
DWQMS Audits	1	Mar. 12, 2015	S2 Surveillance Audit
AWQI's	0		
Non-Compliance	0		
Community Complaints	4		Visual, Taste and Colour
Spills	0		

Quality Control Measures

The Township of Havelock-Belmont-Methuen facilities are part of OCWA's operational Trent Valley Hub. The facilities are supported by hub, regional and corporate resources. Operational Services are delivered by OCWA staff who live and work in the surrounding area.

OCWA operates facilities in compliance with applicable regulations. The facility has comprehensive manuals detailing operations, maintenance, instrumentation, and emergency procedures. All procedures are treated as active documents, with annual reviews.

OCWA has additional "Value Added" and operational support services that the Township of Havelock-Belmont-Methuen benefits from including:

- Access to a network of operational compliance and support experts at the regional and corporate level, as well as affiliated programs that include the following:
 - Quality & Environmental Management System, Occupational Health & Safety System and an internal compliance audit system.
 - Process Data Collection (PDC) and PDM (WISKI) facility operating information repository, which consolidates field data, online instrumentation, and electronic receipt of lab test results for reporting, tracking and analysis.
 - Work Management System (WMS) tracks and reports maintenance activities, and creates predictive and preventative reports.
 - Outpost 5 wide-area SCADA system allows for process optimization and data logging, process trending, remote alarming and optimization of staff time.
- Client reporting which includes operational data, equipment inventory, financial statements, maintenance work orders, and capital status reports
- Site-Specific Contingency Plans and Standard Operating Procedures
- Use of accredited laboratories
- Access to a network of operational compliance and support experts at the hub, region and corporate level
- Additional support in response to unusual circumstances, and extra support in an emergency.
- Use of sampling schedules for external laboratory sampling

System Process Description

Raw Source

Raw water source for the Havelock Drinking Water System are from three groundwater wells; Well 1, Well 3 and Well 4.

Treatment

The Havelock Drinking Water System is operated with two treatment subsystems; Well #3 which is an independent subsystem and Wells 1&4 which are operated together. Well #3 is under the direct influence of surface water system. Treatment consists of chemically assisted duel media (GAC/sand) gravity filtration plus ultraviolet and sodium hypochlorite disinfection. Well #1 and Well #4 utilize ultraviolet disinfection and sodium hypochlorite for treatment. This water system has continuous, alarmed monitoring for treated water free chlorine residual, filter effluent turbidity and distribution free chlorine residual.

Treatment Chemicals used during the reporting year:

Chemical Name	Use	Supplier
SternPac	Primary Coagulation	Kemira
Magnafloc	Coagulant aid	BASF Canada
Granular Activated Carbon	Filter Media	Nichem
Sodium Hypochlorite – 12%	Disinfection	Brenntag

Summary of Non-Compliance

Adverse Water Quality Incidents

		Cause			
Date	AWQI #	Parameter	Result	Exceedance of	Corrective Action Taken
N/A					

Non-Compliance

Legislation	requirement(s) system failed to meet	duration of the failure (i.e. date(s))	Corrective Action	Status
N/A				

Non-Compliance Identified in a Ministry Inspection:

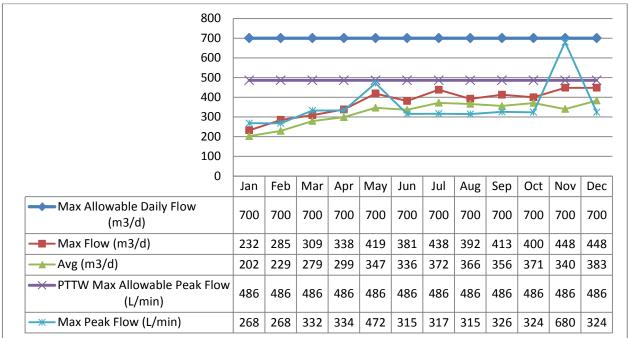
Ministry of Environment Inspection Rating: 100%

Legislation	requirement(s) system failed to meet	duration of the failure (i.e. date(s))	Corrective Action	Status
N/A				

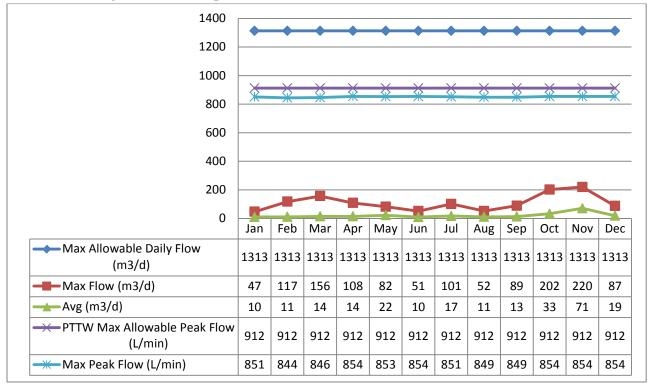
Raw Water Flows

The Raw Water flows are regulated under the Permit to Take Water.

Raw Water Volume Taken- Raw Well 1:

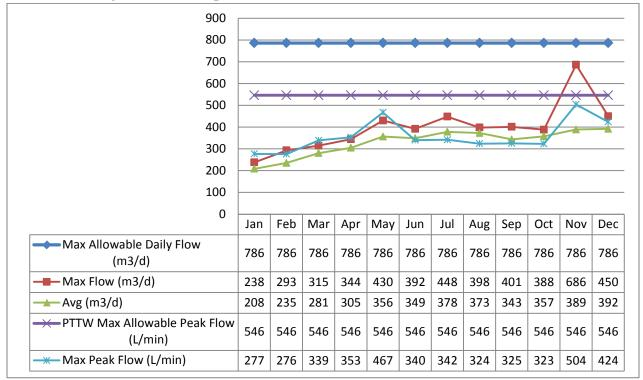


The above table shows there was an exceedance in November 2015 for instantaneous peak flow rate (L/min), this occurrence was due to maintenance during the Raw Well 1 pump replacement.



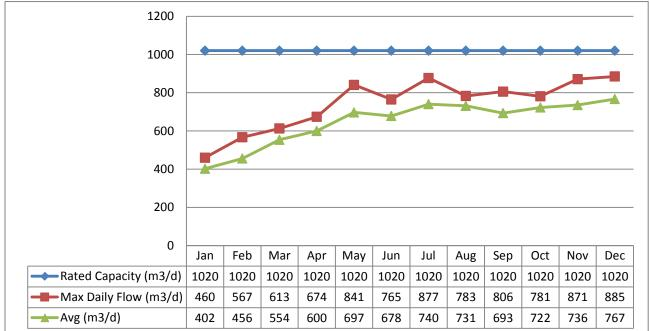
Raw Water Daily Rate of Taking Raw Well 3:

Raw Water Daily Rate of Taking Raw Well 4:



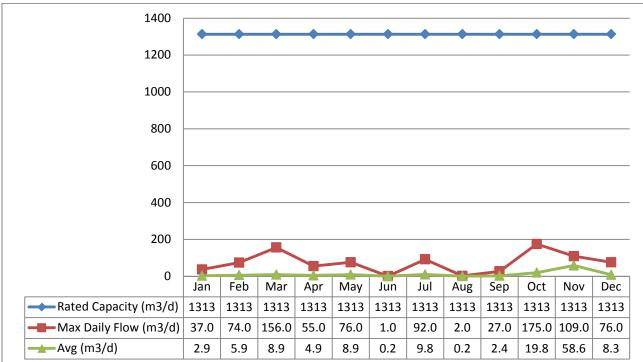
Treated Water Flows

The Treated Water flows are regulated under the Municipal Drinking Water Licence. The Havelock Drinking Water System has a rated capacity of 1020m3/day for Well 1&4 and 1313m³/day for Well 3. Additional flow data can be found under the Water Taking and Transfer Data section.



Treated Water Well 1 & 4:

Treated Water Well 3:



Regulatory Sample Results Summary

- RW1 = Raw Water Well 1
- RW3 = Raw Water Well 3
- RW4 = Raw Water Well 4
- TW3 = Treated Water Well 3
- TWc = Treated Water Well 1&4 Combined
- DW = Distribution Water

Microbiological Testing

Location	Number of Samples	E. Coli Results (min) - (max)	Total Coliform Results (min) – (max)	Number of HPC Samples	HPC Results (min) - (max)
Raw, Well 1	54	0 - 2	0 - 2	~	~
Raw, Well 3	52	0 - 3	0 – 12	~	~
Raw, Well 4	52	0-0	0 - 2	~	~
Treated, Well 3	52	0-0	0 - 0	52	0 - 6
Treated – Well 1 & 4 Combined	52	0 - 0	0 - 0	52	0 – 220
Distribution - DW	162	0 - 0	0 - 0	162	1 - 86

Operational Testing

On-Line

Parameter	Range of Results (min # - max #)
Filter #1 Effluent Turbidity, Well 3	0.00 - 4.99 NTU*
Filter #2 Effluent Turbidity, Well 3	0.00 - 4.99 NTU*
Treated Water Free Chlorine, Well 3	0.82 - 2.60 mg/L
Turbidity, Well 1	0.00 - 4.99 NTU*
Turbidity, Well 4	0.00 - 3.90 NTU*
Treated Water Free Chlorine, TWc	1.55 - 2.40 mg/L
Distribution Free Chlorine	0.45 - 2.77 mg/L
Treated Water Fluoride	Fluoride is not added at this facility

* Instrument spikes and dips recorded by on-line instrumentation were a result of air bubbles and various maintenance and calibration activities. Power interruptions may also cause an instrument reading to drop to zero. All events are reviewed for compliance with O. Reg. 170/03 and if warranted, are reported to the Ministry of Environment as Adverse Water Quality Incidents.

In-House

Parameter	# of grab samples taken	Range of Results (min # - max #)
Raw Water Turbidity, Well 1	12	0.09 – 0.25 NTU
Raw Water Turbidity, Well 4	12	0.10 – 0.26 NTU
Treated Water Free Chlorine, Well 1&4	52	1.55 – 2.40 mg/L
Treated Water Free Chlorine, Well 3	52	0.82 – 2.60 mg/L
Distribution Free Chlorine	162	0.43 – 2.20 mg/L

Laboratory

Parameter	# of grab samples taken	Range of Results (min # - max #)		
Treated Water Fluoride	Fluoride is not used at this facility			
Raw Water Iron, Well 3	12	2,350.0 – 16,200.0 ug/L		
Raw Water Manganese, Well 3	12	380.0 – 1,530.0 ug/L		
Treated Water Iron, Well 3	12	0.0 – 10.0 ug/L		
Treated Water Manganese, Well 3	12	20.0 – 180.0 ug/L		

Additional Legislated Samples

Legal Document	Date of Issuance	Parameter	# of grab samples taken	Range of Results (min # - max #)
Municipal Licence	July 13, 2010	Suspended Solids	12	<2.0 – 2.0 mg/L

Inorganic Parameters

- MAC = Maximum Allowable Concentration as per O. Reg 169/03
- BDL = Below the laboratory detection level
- Note: Fluoride and Sodium are only required to be tested every 60 months.

Parameter	Sample Date	Result	MAC	Exce	eedance
		Value		MAC	½ MAC
Antimony: Sb (ug/L) - TWc	3/2/2015	0.09	6.0	No	No
Antimony: Sb (ug/L) - TW3	3/2/2015	0.09	6.0	No	No
Arsenic: As (ug/L) - TWc	3/2/2015	< 0.2	25.0	No	No
Arsenic: As (ug/L) - TW3	3/2/2015	< 0.2	25.0	No	No
Barium: Ba (ug/L) - TWc	3/2/2015	145.0	1000.0	No	No
Barium: Ba (ug/L) - TW3	3/2/2015	53.2	1000.0	No	No
Boron: B (ug/L) - TWc	3/2/2015	35.6	5000.0	No	No
Boron: B (ug/L) - TW3	3/2/2015	10.0	5000.0	No	No
Cadmium: Cd (ug/L) - TWc	3/2/2015	0.006	5.0	No	No
Cadmium: Cd (ug/L) - TW3	3/2/2015	0.009	5.0	No	No
Chromium: Cr (ug/L) - TWc	3/2/2015	0.26	50.0	No	No
Chromium: Cr (ug/L) - TW3	3/2/2015	0.93	50.0	No	No
Mercury: Hg (ug/L) - TWc	3/2/2015	0.04	1.0	No	No
Mercury: Hg (ug/L) - TW3	3/2/2015	0.04	1.0	No	No
Selenium: Se (ug/L) - TWc	3/2/2015	< 1.00	10.0	No	No
Selenium: Se (ug/L) - TW3	3/2/2015	< 1.00	10.0	No	No
Uranium: U (ug/L) - TWc	3/2/2015	0.226	20.0	No	No
Uranium: U (ug/L) - TW3	3/2/2015	0.028	20.0	No	No
Nitrite (mg/L) - TWc	1/5/2015	< 0.003	1.0	No	No
Nitrite (mg/L) - TWc	4/7/2015	< 0.003	1.0	No	No
Nitrite (mg/L) - TWc	7/6/2015	< 0.003	1.0	No	No
Nitrite (mg/L) - TWc	10/5/2015	< 0.003	1.0	No	No
Nitrite (mg/L) - TW3	1/5/2015	< 0.003	1.0	No	No
Nitrite (mg/L) - TW3	4/7/2015	< 0.003	1.0	No	No
Nitrite (mg/L) - TW3	7/6/2015	< 0.003	1.0	No	No
Nitrite (mg/L) - TW3	10/5/2015	< 0.003	1.0	No	No
Nitrate (mg/L) - TWc	1/5/2015	2.05	10.0	No	No
Nitrate (mg/L) - TWc	4/7/2015	1.94	10.0	No	No
Nitrate (mg/L) - TWc	7/6/2015	2.24	10.0	No	No
Nitrate (mg/L) - TWc	10/5/2015	2.20	10.0	No	No
Nitrate (mg/L) - TW3	1/5/2015	0.072	10.0	No	No
Nitrate (mg/L) - TW3	4/7/2015	0.065	10.0	No	No
Nitrate (mg/L) - TW3	7/6/2015	0.077	10.0	No	No
Nitrate (mg/L) - TW3	10/5/2015	0.052	10.0	No	No

Organic Parameters

- MAC = Maximum Allowable Concentration as per O.Reg 169/03
- BDL = Below the laboratory detection level

Value MAC ⅓ MAC Alachlor (ug/L) - TW2 3/2/2015 < 0.02 5.00 No No Alachlor (ug/L) - TW3 3/2/2015 < 0.01 9.00 No No Aldicarb (ug/L) - TW3 3/2/2015 < 0.01 9.00 No No Aldicarb (ug/L) - TW3 3/2/2015 < 0.01 0.70 No No Aldrin+Dieldrin (ug/L) - TWc 3/2/2015 < 0.01 0.70 No No Altraine + N-dealkylated metabolites (ug/L) - TWC 3/2/2015 < 0.01 5.00 No No Arraine + N-dealkylated metabolites (ug/L) - TWC 3/2/2015 < 0.01 5.00 No No Arinphos-methyl (ug/L) - TWc 3/2/2015 < 0.02 20.00 No No Bendiocarb (ug/L) - TWc 3/2/2015 < 0.01 40.00 No No Benzoe (ug/L) - TWC 3/2/2015 < 0.01 40.00 No No Benzoe (ug/L) - TWC 3/2/2015 < 0.04 0.01 No No	Parameter	Sample Date	Result	MAC	Exce	edance
Alachlor (ug/L) - TW3 3/2/2015 < 0.02			Value		MAC	½ MAC
Aldicarb (ug/L) - TWc 3/2/2015 < 0.01	Alachlor (ug/L) - TWc	3/2/2015	< 0.02	5.00	No	No
Aldicarb (ug/L) - TW3 3/2/2015 < 0.01 9.00 No No Aldrin+Dieldrin (ug/L) - TWc 3/2/2015 < 0.01	Alachlor (ug/L) - TW3	3/2/2015	< 0.02	5.00	No	No
Aldrin+Dieldrin (ug/L) -TWc 3/2/2015 < 0.01	Aldicarb (ug/L) - TWc	3/2/2015	< 0.01	9.00	No	No
Aldrin+Dieldrin (ug/L) - TW3 3/2/2015 < 0.01 0.70 No No Atrazine + N-dealkylated metabolites (ug/L) - TWc 3/2/2015 < 0.01	Aldicarb (ug/L) - TW3	3/2/2015	< 0.01	9.00	No	No
Atrazine + N-dealkylated metabolites (ug/L) - TWC 3/2/2015 < 0.01	Aldrin+Dieldrin (ug/L) - TWc	3/2/2015	< 0.01	0.70	No	No
Atrazine + N-dealkylated metabolites (ug/L) - TW3 3/2/2015 < 0.01	Aldrin+Dieldrin (ug/L) - TW3	3/2/2015	< 0.01	0.70	No	No
Azinphos-methyl (ug/L) - TWc 3/2/2015 < 0.02	Atrazine + N-dealkylated metabolites (ug/L) - TWc	3/2/2015	< 0.01	5.00	No	No
Azinphos-methyl (ug/L) - TW3 3/2/2015 <0.02 20.00 No No Bendiocarb (ug/L) - TWc 3/2/2015 < 0.01	Atrazine + N-dealkylated metabolites (ug/L) - TW3	3/2/2015	< 0.01	5.00	No	No
Bendiocarb (ug/L) - TWc 3/2/2015 < 0.01 40.00 No No Bendiocarb (ug/L) - TW3 3/2/2015 < 0.01	Azinphos-methyl (ug/L) - TWc	3/2/2015	< 0.02	20.00	No	No
Bendiocarb (ug/L) - TW3 3/2/2015 < 0.01 40.00 No No Benzene (ug/L) - TWc 3/2/2015 < 0.32	Azinphos-methyl (ug/L) - TW3	3/2/2015	<0.02	20.00	No	No
Benzene (ug/L) - TWc 3/2/2015 < 0.32 5.00 No No Benzene (ug/L) - TW3 3/2/2015 < 0.32	Bendiocarb (ug/L) - TWc	3/2/2015	< 0.01	40.00	No	No
Benzene (ug/L) - TW3 3/2/2015 < 0.32 5.00 No No Benzo(a)pyrene (ug/L) - TWc 3/2/2015 < 0.004	Bendiocarb (ug/L) - TW3	3/2/2015	< 0.01	40.00	No	No
Benzo(a)pyrene (ug/L) - TWc 3/2/2015 < 0.004 0.01 No No Benzo(a)pyrene (ug/L) - TW3 3/2/2015 < 0.004	Benzene (ug/L) - TWc	3/2/2015	< 0.32	5.00	No	No
Benzo(a)pyrene (ug/L) - TW3 3/2/2015 < 0.004 0.01 No No Bromoxynil (ug/L) - TWc 3/2/2015 < 0.33	Benzene (ug/L) - TW3	3/2/2015	< 0.32	5.00	No	No
Bromoxynil (ug/L) - TWc 3/2/2015 < 0.33 5.00 No No Bromoxynil (ug/L) - TW3 3/2/2015 < 0.33	Benzo(a)pyrene (ug/L) - TWc	3/2/2015	< 0.004	0.01	No	No
Bromoxynil (ug/L) - TW3 3/2/2015 < 0.33 5.00 No No Carbaryl (ug/L) - TWc 3/2/2015 < 0.01	Benzo(a)pyrene (ug/L) - TW3	3/2/2015	< 0.004	0.01	No	No
Carbaryl (ug/L) - TWc 3/2/2015 < 0.01 90.00 No No Carbaryl (ug/L) - TW3 3/2/2015 < 0.01	Bromoxynil (ug/L) - TWc	3/2/2015	< 0.33	5.00	No	No
Carbaryl (ug/L) - TW3 3/2/2015 < 0.01 90.00 No No Carbofuran (ug/L) - TWc 3/2/2015 < 0.01	Bromoxynil (ug/L) - TW3	3/2/2015	< 0.33	5.00	No	No
Carbofuran (ug/L) - TWc 3/2/2015 < 0.01	Carbaryl (ug/L) - TWc	3/2/2015	< 0.01	90.00	No	No
Carbofuran (ug/L) - TW3 3/2/2015 < 0.01	Carbaryl (ug/L) - TW3	3/2/2015	< 0.01	90.00	No	No
Carbon Tetrachloride (ug/L) - TWc 3/2/2015 < 0.16	Carbofuran (ug/L) - TWc	3/2/2015	< 0.01	90.00	No	No
Carbon Tetrachloride (ug/L) - TW33/2/2015< 0.165.00NoNoChlordane: Total (ug/L) - TWc3/2/2015< 0.01	Carbofuran (ug/L) - TW3	3/2/2015	< 0.01	90.00	No	No
Chlordane: Total (ug/L) - TWc $3/2/2015$ < 0.017.00NoNoChlordane: Total (ug/L) - TW3 $3/2/2015$ < 0.01	Carbon Tetrachloride (ug/L) - TWc	3/2/2015	< 0.16	5.00	No	No
Chlordane: Total (ug/L) - TW33/2/2015< 0.017.00NoNoChlorpyrifos (ug/L) - TWc3/2/2015< 0.02	Carbon Tetrachloride (ug/L) - TW3	3/2/2015	< 0.16	5.00	No	No
Chlorpyrifos (ug/L) - TWc $3/2/2015$ < 0.02 90.00 NoNoChlorpyrifos (ug/L) - TW3 $3/2/2015$ < 0.02 90.00 NoNoCyanazine (ug/L) - TWc $3/2/2015$ < 0.03 10.00 NoNoCyanazine (ug/L) - TW3 $3/2/2015$ < 0.03 10.00 NoNoDiazinon (ug/L) - TWc $3/2/2015$ < 0.02 20.00 NoNoDiazinon (ug/L) - TW3 $3/2/2015$ < 0.02 20.00 NoNoDicamba (ug/L) - TWc $3/2/2015$ < 0.20 120.00 NoNoDicamba (ug/L) - TW3 $3/2/2015$ < 0.20 120.00 NoNo1,2-Dichlorobenzene (ug/L) - TW3 $3/2/2015$ < 0.41 200.00 NoNo1,2-Dichlorobenzene (ug/L) - TW3 $3/2/2015$ < 0.41 200.00 NoNo	Chlordane: Total (ug/L) - TWc	3/2/2015	< 0.01	7.00	No	No
Chlorpyrifos (ug/L) - TW3 $3/2/2015$ < 0.0290.00NoNoCyanazine (ug/L) - TWc $3/2/2015$ < 0.03	Chlordane: Total (ug/L) - TW3	3/2/2015	< 0.01	7.00	No	No
Cyanazine (ug/L) - TWc $3/2/2015$ < 0.0310.00NoNoCyanazine (ug/L) - TW3 $3/2/2015$ < 0.03	Chlorpyrifos (ug/L) - TWc	3/2/2015	< 0.02	90.00	No	No
Cyanazine (ug/L) - TW3 $3/2/2015$ < 0.0310.00NoNoDiazinon (ug/L) - TWc $3/2/2015$ < 0.02	Chlorpyrifos (ug/L) - TW3	3/2/2015	< 0.02	90.00	No	No
Diazinon (ug/L) - TWc $3/2/2015$ < 0.0220.00NoNoDiazinon (ug/L) - TW3 $3/2/2015$ < 0.02	Cyanazine (ug/L) - TWc	3/2/2015	< 0.03	10.00	No	No
Diazinon (ug/L) - TW3 3/2/2015 < 0.02	Cyanazine (ug/L) - TW3	3/2/2015	< 0.03	10.00	No	No
Dicamba (ug/L) - TWc3/2/2015< 0.20120.00NoNoDicamba (ug/L) - TW33/2/2015< 0.20	Diazinon (ug/L) - TWc	3/2/2015	< 0.02	20.00	No	No
Dicamba (ug/L) - TW33/2/2015< 0.20120.00NoNo1,2-Dichlorobenzene (ug/L) - TWc3/2/2015< 0.41	Diazinon (ug/L) - TW3	3/2/2015	< 0.02	20.00	No	No
1,2-Dichlorobenzene (ug/L) - TWc3/2/2015< 0.41200.00No1,2-Dichlorobenzene (ug/L) - TW33/2/2015< 0.41	Dicamba (ug/L) - TWc	3/2/2015	< 0.20	120.00	No	No
1,2-Dichlorobenzene (ug/L) - TW3 3/2/2015 < 0.41 200.00 No No	Dicamba (ug/L) - TW3	3/2/2015	< 0.20	120.00	No	No
	1,2-Dichlorobenzene (ug/L) - TWc	3/2/2015	< 0.41	200.00	No	No
1.4-Dichlorobenzene (ug/L) - TWc 3/2/2015 < 0.36 5.00 No No	1,2-Dichlorobenzene (ug/L) - TW3	3/2/2015	< 0.41	200.00	No	No
	1,4-Dichlorobenzene (ug/L) - TWc	3/2/2015	< 0.36	5.00	No	No

Ontario Clean Water Agency – Havelock Drinking Water System – 2015 Annual Water Reports Rev.: 0 Issued: 13-Jan-16

	2/2/2045	.0.20	5.00	N	NI -
1,4-Dichlorobenzene (ug/L) - TW3	3/2/2015	< 0.36	5.00	No	No
DDT + metabolites (ug/L) - TWc	3/2/2015	< 0.01	30.00	No	No
DDT + metabolites (ug/L) - TW3	3/2/2015	< 0.01	30.00	No	No
1,2-Dichloroethane (ug/L) - TWc	3/2/2015	< 0.35	5.00	No	No
1,2-Dichloroethane (ug/L) - TW3	3/2/2015	< 0.35	5.00	No	No
1,1-Dichloroethylene (ug/L) - TWc	3/2/2015	< 0.33	14.00	No	No
1,1-Dichloroethylene (ug/L) - TW3	3/2/2015	< 0.33	14.00	No	No
Dichloromethane (Methylene Chloride) (ug/L) - TWc	3/2/2015	< 0.35	50.00	No	No
Dichloromethane (Methylene Chloride) (ug/L) - TW3	3/2/2015	< 0.35	50.00	No	No
2,4-Dichlorophenol (ug/L) - TWc	3/2/2015	< 0.15	900.00	No	No
2,4-Dichlorophenol (ug/L) - TW3	3/2/2015	< 0.15	900.00	No	No
2,4-Dichlorophenoxy acetic acid (2,4-D) (ug/L) - TWc	3/2/2015	< 0.19	100.00	No	No
2,4-Dichlorophenoxy acetic acid (2,4-D) (ug/L) - TW3	3/2/2015	< 0.19	100.00	No	No
Diclofop-methyl (ug/L) - TWc	3/2/2015	< 0.40	9.00	No	No
Diclofop-methyl (ug/L) - TW3	3/2/2015	< 0.40	9.00	No	No
Dimethoate (ug/L) - TWc	3/2/2015	< 0.03	20.00	No	No
Dimethoate (ug/L) - TW3	3/2/2015	< 0.03	20.00	No	No
Dinoseb (ug/L) - TWc	3/2/2015	< 0.36	10.00	No	No
Dinoseb (ug/L) - TW3	3/2/2015	< 0.36	10.00	No	No
Diquat (ug/L) - TWc	3/2/2015	< 1.00	70.00	No	No
Diquat (ug/L) - TW3	3/2/2015	< 1.00	70.00	No	No
Diuron (ug/L) - TWc	3/2/2015	< 0.03	150.00	No	No
Diuron (ug/L) - TW3	3/2/2015	< 0.03	150.00	No	No
Glyphosate (ug/L) - TWc	3/2/2015	< 1.00	280.00	No	No
Glyphosate (ug/L) - TW3	3/2/2015	< 1.00	280.00	No	No
Heptachlor+hepachlor epoxide (ug/L) - TWc	3/2/2015	< 0.01	3.00	No	No
Heptachlor+hepachlor epoxide (ug/L) - TW3	3/2/2015	< 0.01	3.00	No	No
Lindane (ug/L) - TWc	3/2/2015	< 0.01	4.00	No	No
Lindane (ug/L) - TW3	3/2/2015	< 0.01	4.00	No	No
Malathion (ug/L) - TWc	3/2/2015	< 0.02	190.00	No	No
Malathion (ug/L) - TW3	3/2/2015	< 0.02	190.00	No	No
Methoxychlor (ug/L) - TWc	3/2/2015	< 0.01	900.00	No	No
Methoxychlor (ug/L) - TW3	3/2/2015	< 0.01	900.00	No	No
Metolachlor (ug/L) - TWc	3/2/2015	< 0.01	50.00	No	No
Metolachlor (ug/L) - TW3	3/2/2015	< 0.01	50.00	No	No
Metribuzin (ug/L) - TWc	3/2/2015	< 0.02	80.00	No	No
Metribuzin (ug/L) - TW3	3/2/2015	< 0.02	80.00	No	No
Monochlorobenzene (Chlorobenzene) (ug/L) - TWc	3/2/2015	< 0.30	80.00	No	No

Ontario Clean Water Agency – Havelock Drinking Water System – 2015 Annual Water Reports Rev.: 0 Issued: 13-Jan-16

Paraquat (ug/L) - TWc	3/2/2015	< 1.00	10.00	No	No
Paraquat (ug/L) - TW3	3/2/2015	< 1.00	10.00	No	No
Parathion (ug/L) - TWc	3/2/2015	< 0.02	50.00	No	No
Parathion (ug/L) - TW3	3/2/2015	< 0.02	50.00	No	No
PCB (ug/L) - TWc	3/2/2015	< 0.04	3.00	No	No
PCB (ug/L) - TW3	3/2/2015	< 0.04	3.00	No	No
Pentachlorophenol (ug/L) - TWc	3/2/2015	< 0.15	60.00	No	No
Pentachlorophenol (ug/L) - TW3	3/2/2015	< 0.15	60.00	No	No
Phorate (ug/L) - TWc	3/2/2015	< 0.01	2.00	No	No
Picloram (ug/L) - TWc	3/2/2015	< 1.00	190.00	No	No
Prometryne (ug/L) - TWc	3/2/2015	< 0.03	1.00	No	No
Prometryne (ug/L) - TW3	3/2/2015	< 0.03	1.00	No	No
Simazine (ug/L) - TWc	3/2/2015	< 0.01	10.00	No	No
Simazine (ug/L) - TW3	3/2/2015	< 0.01	10.00	No	No
Temephos (ug/L) - TWc	3/2/2015	< 0.01	280.00	No	No
Temephos (ug/L) - TW3	3/2/2015	< 0.01	280.00	No	No
Terbufos (ug/L) - TWc	3/2/2015	< 0.01	1.00	No	No
Terbufos (ug/L) - TW3	3/2/2015	< 0.01	1.00	No	No
Tetrachloroethylene (ug/L) - TWc	3/2/2015	< 0.35	30.00	No	No
Tetrachloroethylene (ug/L) - TW3	3/2/2015	< 0.35	30.00	No	No
2,3,4,6-Tetrachlorophenol (ug/L) - TWc	3/2/2015	< 0.20	100.00	No	No
2,3,4,6-Tetrachlorophenol (ug/L) - TW3	3/2/2015	< 0.20	100.00	No	No
Triallate (ug/L) - TWc	3/2/2015	< 0.01	230.00	No	No
Triallate (ug/L) - TW3	3/2/2015	< 0.01	230.00	No	No
Trichloroethylene (ug/L) - TWc	3/2/2015	< 0.44	50.00	No	No
Trichloroethylene (ug/L) - TW3	3/2/2015	< 0.44	50.00	No	No
2,4,6-Trichlorophenol (ug/L) - TWc	3/2/2015	< 0.25	5.00	No	No
2,4,6-Trichlorophenol (ug/L) - TW3	3/2/2015	< 0.25	5.00	No	No
2,4,5-T (ug/L) - TWc	3/2/2015	< 0.22	280.00	No	No
2,4,5-T (ug/L) - TW3	3/2/2015	< 0.22	280.00	No	No
Trifluralin (ug/L) - TWc	3/2/2015	< 0.02	45.00	No	No
Trifluralin (ug/L) - TW3	3/2/2015	< 0.02	45.00	No	No
Vinyl Chloride (ug/L) - TWc	3/2/2015	< 0.17	2.00	No	No
Vinyl Chloride (ug/L) - TW3	3/2/2015	< 0.17	2.00	No	No
DISTRIBUTION WATER					
Trihalomethane: Total (ug/L) Annual Average - DW	2015	45.25	100.00	No	No

Lead Sampling

The Lead Sampling Program is required under O.Reg 170/03. This system qualified for the plumbing exemption.

Location	Date	Lead (mg/L)	рН	Alkalinity (mg/L) as CACO3
Hydrant #47	25-Mar-15	0.03	8.00	286
Hydrant #68	25-Mar-15	0.09	7.98	290
Hydrant #47	01-Oct-15	0.19	8.06	297
Hydrant #68	01-Oct-15	0.40	8.10	296

Maintenance Summary

OCWA uses a risk-based preventative maintenance framework that ensures assets are maintained to manufacturer's and/or industry standards. Maintenance is completed using various tools and operational supports.

OCWA uses a Workplace Maintenance System (WMS). WMS is a maintenance tracking system that can generate work orders as well as give summaries of completed and scheduled work. During the year, the operating authority at the facility generates scheduled work orders on a weekly, monthly and annual basis. The service work is recorded in the work order history. This ensures routine and preventive maintenance is carried out. Emergency and capital repair maintenance is completed and added to the system.

Preventative Maintenance Work Orders Completed	283
Operational Maintenance Work Orders Completed	7
Capital Maintenance Work Orders Completed	1
Weekly Maintenance Work Orders Completed	912

Capital projects are listed and provided to the The Township of Havelock-Belmont-Methuen in the form of a "Capital Forecast". This list is developed by facility staff and provides recommendations for facility components requiring upgrading or improvement.

QEMS

An Audit was conducted by QMI-SAI Canada Limited on March 5, 2015. The Township of Havelock-Belmont-Methuen's Quality Management System conforms to the Standard.

Maintenance Highlights: major expenses incurred to install, repair or replace required equipment

- Flow Meter Calibrations
- Backflow Preventer Inspection
- Annual Lifting Device Inspection
- Trojan UV System Certification
- Annual Diesel Inspection
- Trojan UV Parts
- Hallet UV Parts
- Cl2 System Parts
- Replace Well #1 Motor

Water Taking and Transfer Data

Data for the reporting period of January 1, 2015 - December 31, 2015 was submitted electronically to the Ministry of the Environment on Jan 27, 2016 under Permit to Take Water PTTW 3448-9LMT5K

Website Confirmation:

